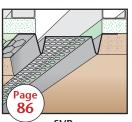
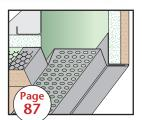




STU: Stud



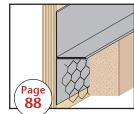
SVR: Soffit Vent/Reveal Screed



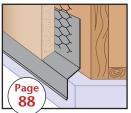
TPC: Two Piece Expansion Corner



TRC:
Tru-Corner®



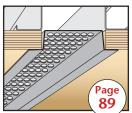
TRM: T-Reveal Mold



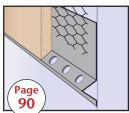
TSF:
Transition Step Flashing



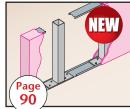
TWM: T Water-Resistant Molding



VHC: Vented Hat Channel



W-S: Weep Screed (#7)



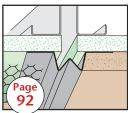
WPX-R: Wall Post (Rectangular Base)



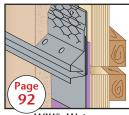
WPX-S: Wall Post (Square Base)



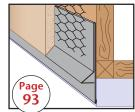
WTP: Window Termination Point



WVS: Wide V Screed



WXJ®: Water Management Expansion Joint - 2 Piece



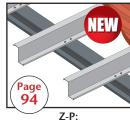
XLF: XL Foundation Screed



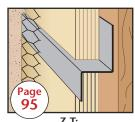
Z-B: Z-Bar



Z-B/LP: Z-Bar Low Profile



Z-P: Custom Z-Purlin



Z-T: Z-Trim



Did you know?

 We offer CSI Specifications, CAD Details and BIM Objects for most of our products on ARCAT®. The information is also availabe on our website with additional info like SDS data sheets.
 www.StocktonProducts.com





