



EXTRUDED

SV: Soffit Vent

- Available With 1/8" x 1" Vent Slots or No Vents
- Available Curved Upon Request
- Available in Aluminum Alloy (6063 T-5)

For use with E.I.F.S. as a soffit vent.

Note: 1/2" X Size available in 2" Y Size only.

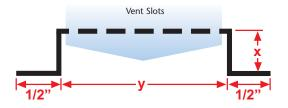
Note: Not all X Sizes (Depth) or Y Sizes (Reveal) combinations are available.

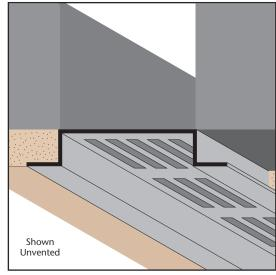
Please consult with customer service.

Most Common Sizes

X Sizes: 3/4" or 1/2" **Y Sizes:** 2", 3" or 4"

Length: 10'









Most Common Part Numbers:

S V50V200EC SV: X=1/2, Vent, Y=2, Clear Anodize, AL, 10'

S V50V200ECR SV: X=3/4, Vent, Y=2, Clear Anodize, AL,

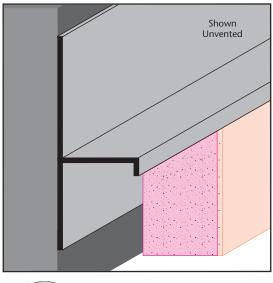
10', Curved

S V75V200EC SV: X=3/4, Vent, Y=2, Clear Anodize, AL, 10'

S V75V200ES SV: X=3/4, Vent, Y=2, Stripped Finish, AL, 10' **S V75V300EC** SV: X=3/4, Vent, Y=3, Clear Anodize, AL, 10'

S V75V300EDB SV: X=3/4, Vent, Y=3, Dark Bronze, AL, 10¹

S V75V300EK SV: X=3/4, Vent, Y=3, Fluorophore Paint, AL, 10

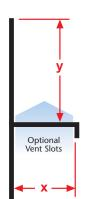




TDM: T Drywall Molding

- Available With 1/8" x 1" Vent Slots or No Vents
- Available Curved Upon Request
- Available in Aluminum Alloy (6063 T-5)

Provides a reveal and acts as a drywall stop/control screed for drywall at wall base and column base conditions where a reveal and stop are required. Can be used to create a reveal at ceiling/wall conditions.



Most Common Sizes

X Sizes: 1/2" or 5/8"

Y Sizes: 1/2", 3/4", 1", 1 1/2", 2",

3" or 4"

Length: 10'

Most Common Part Numbers:

TDM50 100EC TDM: X=1/2, Y=1, Clear Anodize, AL, 10' **TDM50 50EC** TDM: X=1/2, Y=1/2, Clear Anodize, AL, 10'

TDM50 50EC TDM: X=1/2, Y=1/2, Clear Anodize, AL, 10' TDM50 75ES TDM: X=1/2, Y=3/4, Stripped Finish, AL, 10'

TDM625 1250EC TDM: X=5/8, Y=1 1/4, Clear Anod, AL, 10' **TDM625 50EC** TDM: X=5/8, Y=1/2, Clear Anodize, AL, 10'

AL, 10' **TDM625 75EC** TDM: X=5/8, Y=3/4, Clear Anodize, AL, 10'