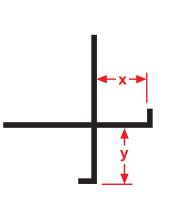


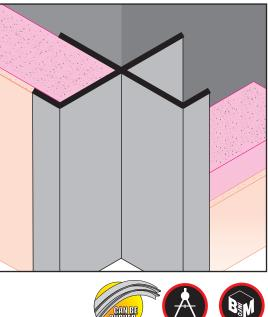
- Available Curved Upon Request
- Available in Aluminum Alloy (6063 T-5)

A drywall version of the "X" corner molding that creates a unique "inverse" corner look.

Most Common Sizes

X Sizes: 1/2" or 5/8" **Y Sizes:** 1/2" or 5/8" **Length:** 10'

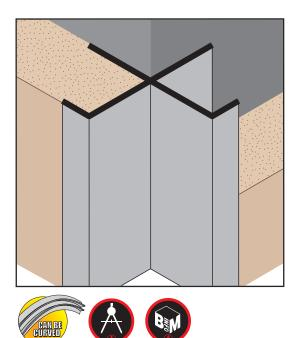




Most Common Part Numbers:

 XDM50 50E
 XDM: X=1/2, Y=1/2, Mill Finish, AL, 10'

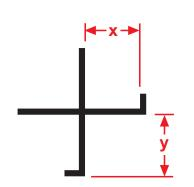
 XDM50 50EC
 XDM: X=1/2, Y=1/2, Clear Anodize, AL, 10'



XPM: X Plaster Molding

- Available Curved Upon Request
- Available in Aluminum Alloy (6063 T-5)

Creates a decorative inverted corner reveal detail for conventional 3-coat stucco at fascia/soffit conditions and around recessed entryways and doors. Can also be used to trim off the tops of pony walls and used as a drip edge on a fascia/soffit condition.



Most Common Sizes	
X Sizes:	3/4″
Y Sizes:	3/4″
Length:	10′

Most Common Part Numbers:

XPM75 75EC XPM: X=3/4, Y=3/4, Clear Anodize, AL, 10' **XPM75 75EDB** XPM: X=3/4, Y=3/4, Dark Bronze Anodize, AL, 10'